

Graffiti Off-Brick for Porous Surfaces



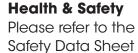
Product Usage Guide

Professional



BG160-5









Use appropriate PPE as indicated in the Safety Data Sheet.



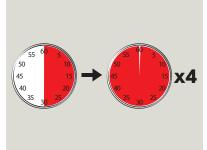
Place Safety Signs.



Pour product neat into a clean bucket.




Apply evenly across the graffiti.



Allow product to penetrate for 30 minutes to 4 hours.



6 Agitate graffiti with stiff brush.



Remove using pressure washer with water.



Remove Safety Signs.



For non-porous surfaces i.e.metal, graffiti can be scraped off or wiped off with paper towel.